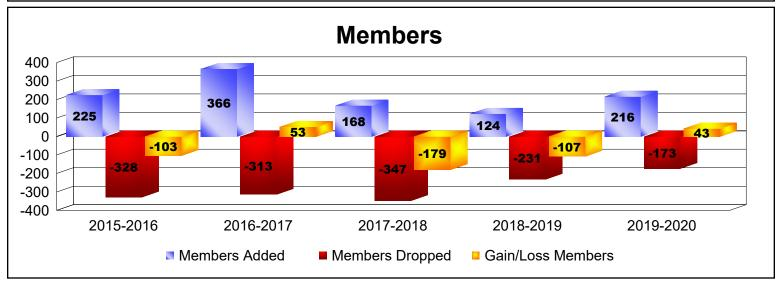
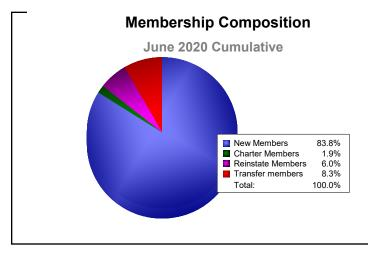
## **District LA 5**

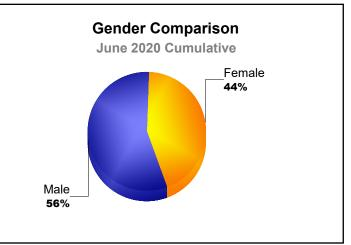
## As of June 2020 Cumulative

Year	New Clubs	Dropped Clubs	Gain/ Loss Clubs	New Members	Charter Members	Reinstate Members	Transfer Members	Total Member Added	Total Members Dropped	Gain/ Loss Members
2015-2016	2	-1	1	168	44	9	4	225	-328	-103
2016-2017	1	-4	-3	281	43	40	2	366	-313	53
2017-2018		-1	-1	137	24	5	2	168	-347	-179
2018-2019	1	-1	0	71	48	5	0	124	-231	-107
2019-2020	0	-1	-1	181	4	13	18	216	-173	43
Average	1	-2	-1	168	33	14	5	220	-278	-59
Clubs										









MBR0065

3:39:01AM